

### 1.6x0.8x0.5mm BI-COLOR SURFACE MOUNT **LED**



**ATTENTION** 

OBSERVE PRECAUTIONS FOR HANDLING **ELECTROSTATIC** DISCHARGE SENSITIVE **DEVICES** 

Part Number: APHB1608QBDCGKC

Blue Green

### **Features**

- 1.6mmX0.8mm SMT LED, 0.5mm thickness.
- · Compatible with reflow soldering.
- Available in various color combination.
- Package: 2000pcs / reel .
- Moisture sensitivity level : level 3.
- Tinned pads for improved solderability.
- RoHS compliant.

### Description

The Blue source color devices are made with InGaN Light Emitting Diode.

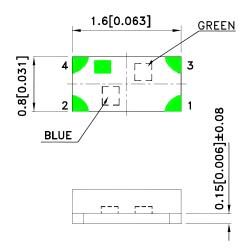
The Green source color devices are made with AlGaInP on GaAs substrate Light Emitting Diode.

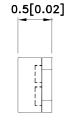
Static electricity and surge damage the LEDS.

It is recommended to use a wrist band or anti-electrostatic glove when handling the LEDs.

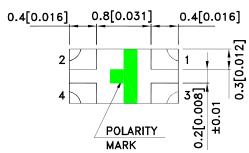
All devices, equipment and machinery must be electrically grounded.

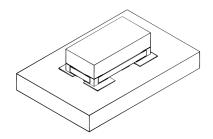
### **Package Dimensions**











SPEC NO: DSAK7906

APPROVED: WYNEC

- 1. All dimensions are in millimeters (inches).
- 2. Tolerance is ±0.15(0.006") unless otherwise noted.
- 3. The specifications, characteristics and technical data described in the datasheet are subject to change without prior notice. 4. The device has a single mounting surface. The device must be mounted according to the specifications.

PAGE: 1 OF 6 **REV NO: V.5A** DATE: APR/21/2012 CHECKED: Allen Liu DRAWN: F.Cui ERP: 1203011319

### **Selection Guide**

Part No.	Dice	Lens Type	lv (mcd) [2] @ 20mA		Viewing Angle [1]
		,,	Min.	Тур.	201/2
APHB1608QBDCGKC	Blue (InGaN)	Water Clear	40	70	130°
	Green (AlGalnP)	Water Clear	20	50	

- 1.  $\theta$ 1/2 is the angle from optical centerline where the luminous intensity is 1/2 of the optical peak value.
- Luminous intensity/ luminous Flux: +/-15%.
   Luminous intensity value is traceable to the CIE127-2007 compliant national standards.

### Electrical / Optical Characteristics at TA=25°C

Symbol	Parameter	Device	Ту	p.	Max.	Units	Test Conditions
λpeak	Peak Wavelength	Blue Green	468 574	*460 *574		nm	IF=20mA
λD [1]	Dominant Wavelength	Blue Green	470 570	*465 *570		nm	I=20mA
Δλ1/2	Spectral Line Half-width	Blue Green	2 2	-		nm	I=20mA
С	Capacitance	Blue Green	10 1	-		pF	VF=0V;f=1MHz
VF [2]	Forward Voltage	Blue Green	3. 2.	-	4 2.5	V	IF=20mA
lr	Reverse Current	Blue Green			50 10	uA	VR = 5V

### Notes:

1.Wavelength: +/-1nm.

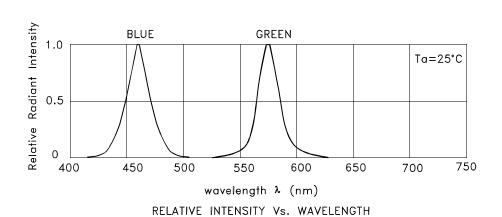
## Absolute Maximum Ratings at TA=25°C

Parameter	Blue	Green	Units			
Power dissipation	120	75	mW			
DC Forward Current	30	30	mA			
Peak Forward Current [1]	150	150	mA			
Reverse Voltage		V				
Operating Temperature	-40°C To +85°C					
Storage Temperature	-40°C To +85°C					

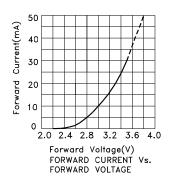
SPEC NO: DSAK7906 **REV NO: V.5A** DATE: APR/21/2012 PAGE: 2 OF 6 APPROVED: WYNEC **CHECKED: Allen Liu** DRAWN: F.Cui ERP: 1203011319

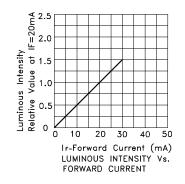
<sup>2.</sup> Forward Voltage: +/-0.1V.
\*Wavelength value is traceable to the CIE127-2007 compliant national standards.

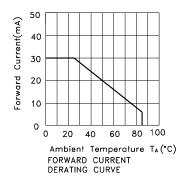
<sup>1. 1/10</sup> Duty Cycle, 0.1ms Pulse Width.

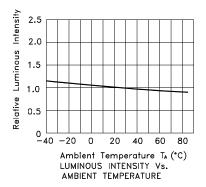


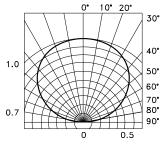
## APHB1608QBDCGKC Blue









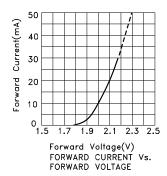


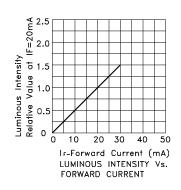
SPATIAL DISTRIBUTION

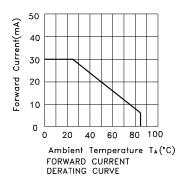
 SPEC NO: DSAK7906
 REV NO: V.5A
 DATE: APR/21/2012
 PAGE: 3 OF 6

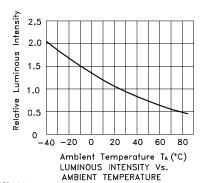
 APPROVED: WYNEC
 CHECKED: Allen Liu
 DRAWN: F.Cui
 ERP: 1203011319

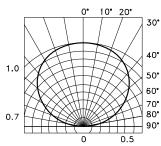
### Green











SPATIAL DISTRIBUTION

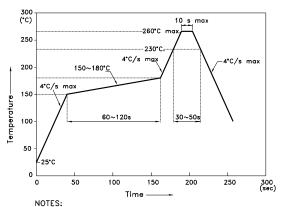
 SPEC NO: DSAK7906
 REV NO: V.5A
 DATE: APR/21/2012
 PAGE: 4 OF 6

 APPROVED: WYNEC
 CHECKED: Allen Liu
 DRAWN: F.Cui
 ERP: 1203011319

### APHB1608QBDCGKC

Reflow soldering is recommended and the soldering profile is shown below. Other soldering methods are not recommended as they might cause damage to the product.

Reflow Soldering Profile For Lead-free SMT Process.



- NOTES: 1.We recommend the reflow temperature 245°C( $\pm$ /-5°C).The maximum soldering temperature should be limited to 260°C. 2.Don't cause stress to the epoxy resin while it is exposed to high temperature.

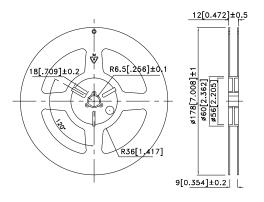
  3.Number of reflow process shall be 2 times or less.

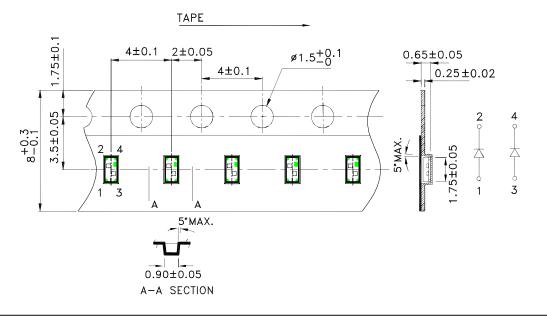
### **Recommended Soldering Pattern** (Units: mm; Tolerance: ± 0.1)

## 1.7 0.5 0.5 0.4 4.0

## **Tape Dimensions** (Units : mm)

### **Reel Dimension**



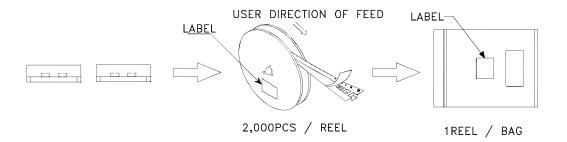


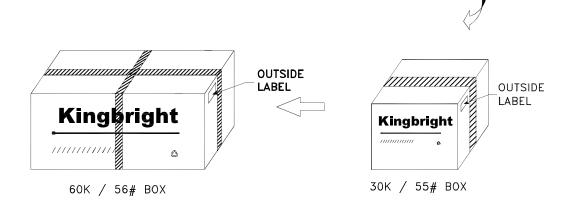
SPEC NO: DSAK7906 **REV NO: V.5A** APPROVED: WYNEC **CHECKED: Allen Liu**  DATE: APR/21/2012 DRAWN: F.Cui

PAGE: 5 OF 6 ERP: 1203011319

**PACKING & LABEL SPECIFICATIONS** 

### APHB1608QBDCGKC







SPEC NO: DSAK7906 APPROVED: WYNEC REV NO: V.5A CHECKED: Allen Liu DATE: APR/21/2012 DRAWN: F.Cui PAGE: 6 OF 6 ERP: 1203011319